



QUESTIONS? ASK CATHARINE 410-928-1161

4 - 5 Beds

2.5 - 6.5 Baths

4,554 - 8,162 Sq Ft

COMMUNITY CONTACT

15900 VENICE ROAD AQUASCO, MD 20608 NONE NONE

The Monticello plan is a gorgeous estate home starting at 4,554 square feet, with options to expand up to 8,162 square feet of elegant living space. The home can be built with a two or three car garage and is available in many elevations, including brick and stone combination fronts and craftsman styles. Inside, this home is loaded with luxury including a grand two-story foyer, a spacious kitchen and multiple additions such as a morning room and conservatory. Retreat to the owner's suite where you can enjoy a sitting area with optional fireplace, a dreamy his & her walk-in closet and an opulent spa bath with the option to add an exercise room. This basement is ready for fun and entertainment when you add options such as a rec room, theater room, wet bar and a den or 5th bedroom. There are endless ways to personalize this luxurious home with your own unique style.

Available Elevations



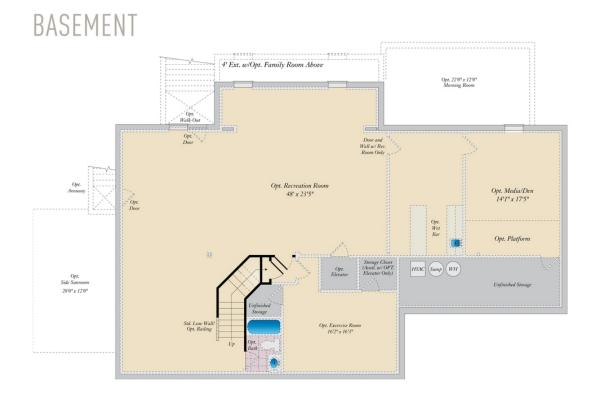
Brick/stone fronts, chimneys, bay windows, keystones, exterior trim, garage doors, light fixtures, dormers, and gables shown on elevations are optional features. Actual product specifications may vary in dimension or detail from these drawings. This insert is for illustrative purposes only and is not part of the legal contract. All dimensions are approximate. Many available options are not shown.





QUESTIONS? ASK CATHARINE

410-928-1161



Brick/stone fronts, chimneys, bay windows, keystones, exterior trim, garage doors, light fixtures, dormers, and gables shown on elevations are optional features. Actual product specifications may vary in dimension or detail from these drawings. This insert is for illustrative purposes only and is not part of the legal contract. All dimensions are approximate. Many available options are not shown.





410-928-1161



Brick/stone fronts, chimneys, bay windows, keystones, exterior trim, garage doors, light fixtures, dormers, and gables shown on elevations are optional features. Actual product specifications may vary in dimension or detail from these drawings. This insert is for illustrative purposes only and is not part of the legal contract. All dimensions are approximate. Many available options are not shown.



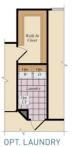


410-928-1161

SECOND FLOOR



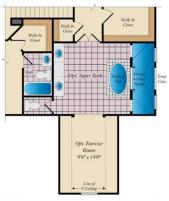




Bedroom 4 137° x 154° Soudy Nook 119° x 64° Walk le Soudy Nook Study Nook Study Nook Study Nook 119° x 64° 119° x 64° Bedroom 5 157° x 141°

OPT. BUDDY BATH WITH OPT. 2-STORY CONSERVATORY





OPT. SUPER BATH W/ OPT EXERCISE ROOM

